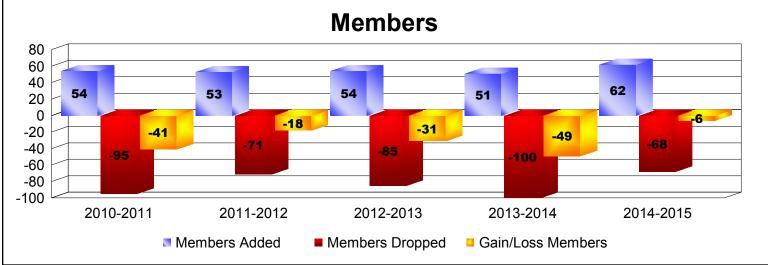
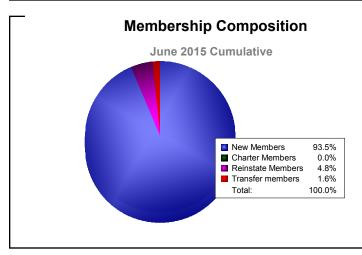
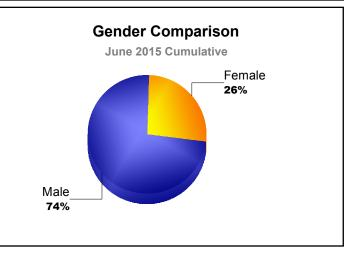
District 28 U

Year	New Clubs	Dropped Clubs	Gain/ Loss Clubs	New Members	Charter Members	Reinstate Members	Transfer Members	Total Member Added	Total Members Dropped	Gain/ Loss Members
2010-2011	0	0	0	50	0	4	0	54	-95	-41
2011-2012	0	0	0	52	0	0	1	53	-71	-18
2012-2013	0	-2	-2	42	4	1	7	54	-85	-31
2013-2014	0	-1	-1	49	0	2	0	51	-100	-49
2014-2015	0	-1	-1	58	0	3	1	62	-68	-6
Average	0	-1	-1	50	1	2	2	55	-84	-29
$\begin{array}{c} & & & \\ & & \\ & -0 \\ & -0 \\ & -0 \\ & -0 \\ & -0 \\ & -0 \\ & -0 \\ & -0 \\ & -0 \\ & -1 \\ & $										
2010-2011)11	2011-2012		2012-2013 Dropped Clubs		2013-2014 Gain/Loss Clubs		2014-2015	







MBR0065